Genetic diversity of the novel coronavirus SARS-CoV-2 (COVID-19) in Portugal

More information at https://insaflu.insa.pt/covid19



Situation Report December 6th, 2022

The National Institute of Health Doutor Ricardo Jorge, I.P. (INSA) has analysed 43805 SARS-CoV-2 genome sequences so far.

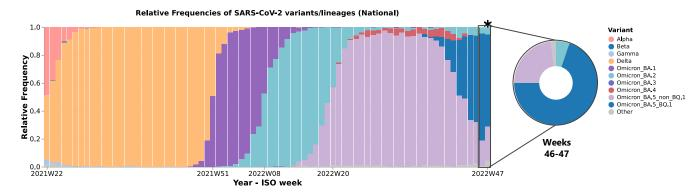
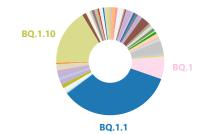


Figure 1: Evolution of the weekly relative frequency of the SARS-CoV-2 variants circulating in Portugal between ISO weeks 22 (31/05/21 - 06/06/21) and 47 (21/11/22 - 27/11/22). The frequencies presented for the last week under analysis (ISO week 47*) might change in the next report, given that some data from that period is still being processed. This and other graphs can be explored interactively on the website.

Main highlights

- Lineage BA.5 of the variant Omicron (including its multiple sub-lineages) is dominant in Portugal since week 19 (09/05/22 15/05/22) and presents a relative frequency of 90.3% according to the most recent national sequencing survey on week 47 (21/11/22 27/11/22) (Figure 1).
- Lineage BA.4 of the variant Omicron was not detected from week 44 to week 47.
- Lineage BA.2 of the variant Omicron was dominant in Portugal between weeks 8 (21/02/22 - 27/02/22) and 19 (09/05/22 - 15/05/22). Since then, its relative frequency is residual, representing 4.9% of the sequences in weeks 46 and 47.
- On behalf of the continuous monitoring of the introduction and circulation of (new) SARS-CoV-2 (sub-)lineages in Portugal, we have been observing the emergence of sub-lineages of interest, with novel constellations of mutations potentially associated with resistance to neutralizing antibodies. Among these, we highlight the sub-lineages of BA.2 (e.g., BN.1), BA.4 (e.g., BA.4.6) and BA.5 (e.g., BF.7 and BQ.1), some of them showing considerable increase of circulation in some countries, particularly in Europe. In Portugal, it is highlighted the increase of the relative frequencies of BQ.1 (and its sub-lineages, in particular BQ.1.1), which is dominant since week 44 (Figure 2). To date, 12 sequences of the recombinant sub-lineage XBB have been detected in Portugal. XBB has been a focus of interest due to its immune evasion capacity.



weeks 46-47

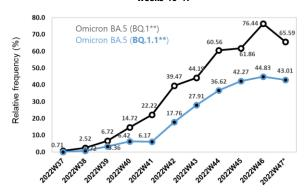


Figure 2: Evolution of the relative frequency of sub-lineage BQ.1 and its descendants BQ.1.1 in Portugal. The circular graph shows the distribution of the relative frequencies of SARS-COV-2 sub-lineages in the period of ISO weeks 46 and 47 (14/11/22 – 27/11/22), highlighting sub-lineages representing >5% of the sequences analysed in this period. The evolution of BQ.1** and BQ.1.1** relative frequencies during the last 11 weeks is shown in the line plot. It is expected that the frequencies presented for the last week under analysis (ISO week 47*) might change in the next report, given that some data from that period is still being processed. **the presented relative frequencies correspond to the sub-lineages and their descendants. Other graphs can be explored interactively on the website.

Autorship

Genomics and Bioinformatics Unit Department of Infectious Diseases NATIONAL INSTITUTE OF HEALTH DOUTOR RICARDO JORGE Avenida Padre Cruz, 1649-016 Lisboa, PORTUGAL

Recommended citation

National Institute of Health (INSA) Doutor Ricardo Jorge. Genetic diversity of the novel coronavirus SARS-CoV-2 (COVID-19) in Portugal. Lisbon, Portugal INSA; 2022. Available at: https://insaflu.insa.pt/covid19

Useful links

https://www.ecdc.europa.eu/en/covid-19/situation-updates/variants-dashboar https://www.who.int/activities/tracking-SARS-COV-2-variants https://cov-lineages.org/lineage_list.html https://cottreak.info/





